# QuickSpecs

#### **Overview**

## HPE ProLiant MicroServer Gen10 Plus v2

HPE ProLiant MicroServer Gen10 Plus v2 delivers an affordable compact yet powerful entry level server that you can customize for on-premises, hybrid cloud, or even workloads demanding datacenter performance. It has the same design as the previous version and can be placed flat or vertically depending on the customer environment. The latest Intel Xeon® E and Pentium® supported processors deliver compute performance as well as security and remote management into the server with HPE iLO silicon root of trust. Along with other enhancements such as 4x 1GbE onboard NICs and USB 3.2 Gen2 Type-A, whether you want a general-purpose server, NAS or even a virtualization server, you will be surprised at how much you can get out of this small and affordable server.




#### Front View (External)

- 1. USB 3.2 Gen2 Type-A ports
- 2. Drive activity LED
- 3. NIC status LED

- 4. Health LED
- 5. Power on/Standby button and system power LED


## **Overview**



### Front View (Internal)

- 1. Four (4) LFF NHP SATA HDD cage
- 2. Hard drive screws

3. USB 3.2 Gen2 Type-A ports




- 1. Padlock eye
- 2. Kensington security slot
- 3. Three (3) USB 3.2 Gen1 Type-A ports
- 4. One (1) USB 2.0 Type-A ports
- 5. DisplayPort 1.1a
- 6. VGA port

## **Rear View**

- 7. Four (4) NIC ports (NIC1-4 from left)
- 8. Power clip hole (for the power cord clip to firmly secure the power adapter.)
- 9. Power jack
- 10. PCle Gen4 low-profile slot (PCle4 x16)
- 11 iLO Enablement Kit slot (1x iLO Dedicated NIC port)

## Overview




- 1. Riser board connector
- 2. iLO 5 chip onboard
- 3. One (1) processor and heatsink
- 4. Two (2) DDR4 UDIMM slots

## Mainboard Internal View:

- 5. One (1) internal USB 3.2 Gen 1Type-A port
- 6. Embedded TPM
- 7. System fan

## Overview



## **Riser Board**

8. Riser board – iLO Enablement Kit slot

9. Riser board – Expansion low-profile slot, PCle4 x16



iLO Enablement Kit

#### **Processor**

Intel® Xeon® E Processor is designed to deliver the best combination of performance, built-in capabilities, and cost-effectiveness. This product also supports Intel® Pentium® processors.

Choose one of the following processors based on the model:

For more information regarding Intel Xeon processors, please see the following <a href="http://www.intel.com/xeon">http://www.intel.com/xeon</a>.

| Intel Xeon E-2300 Series / 10th Gen Pentium G |           |       |             |       |           |     |  |
|---|-----------|-------|-------------|-------|-----------|-----|--|
| Model   | CPU Base  | Cores | Smart Cache | Power | DDR4      | SGX |  |
|   | Frequency |       |             |       |           |     |  |
| Xeon E-2314                                   | 2.8 GHz   | 4     | 8 MB        | 65W   | 3200 MT/s | Yes |  |
| Pentium G6405                                 | 4.1 GHz   | 2     | 4 MB        | 58W   | 2666 MT/s | No  |  |

Notes: Intel® Xeon E-2314 supports Turbo Boost which can make the CPU frequency to up to 4.5GHz.

## Chipset

Intel® C252 Chipset

For more information regarding Intel® chipsets, please see the following URL: http://www.intel.com/products/server/chipsets/

## **On System Management Chipset**

HPE iLO 5 ASIC

#### **Notes:**

- MicroServer Gen10 Plus v2 does not support remote management/ out-of-band management by default. The MicroServer Gen10 Plus iLO Enablement Kit (P13788-B21) must be installed to activate remote management. Without the iLO Enablement Kit, the server only supports in-band management features.
  - o The iLO Enablement Kit supports below features:
    - It acts as an activation key for remote management to the server
    - An iLO dedicated NIC port comes with the kit
    - The iLO 5 Essentials features are activated upon installing the enablement kit:
      - Email-Based Alerting
      - Integrated Remote Console (IRC/Virtual KVM Supports text and graphics)
      - Virtual Media via Integrated Remote Console
- iLO support will follow the same warranty term as the server itself.
- Read and learn more in the <u>HPE iLO QuickSpecs</u>.

#### Memory

| Туре                 | HPE Standard Memory  |
|----------------------|--|
|                      | DDR4 Unbuffered (UDIMM)  |
| DIMM Slots Available | 2  |
| Maximum Capacity     | 64GB (2 x 32GB UDIMM @3200 MT/s)   |
|                      | <b>Notes:</b> The maximum memory speed is a function of the memory type, memory configuration, |
|                      | and processor model. For details on the HPE Server Memory speed, visit:                        |
|                      | https://www.hpe.com/docs/memory-speed-table  |

#### **Memory Protection**

ECC

#### **Network Controller**

Embedded Intel i350 AM4 1Gb 4-port network controller

The HPE ProLiant MicroServer Gen10 Plus v2 server offers the customer a 4-port NIC standard with the option to upgrade with a variety of networking options.

#### **Expansion Slots**

| Expansion Slot # | Technology | Bus Width | <b>Connector Width</b> | Form Factor | Notes                             |
|------------------|------------|-----------|------------------------|-------------|-----------------------------------|
| 1                | PCIe 4.0   | x 16      | x 16                   | Low Profile | Supported on the PCIe Riser Board |

## **Storage Controller**

Intel VROC SATA Software RAID

Notes: The embedded Intel Virtual RAID on CPU (Intel VROC) is the SATA software RAID controller supported in this server.

- All models feature an embedded storage controller Intel VROC SATA.
- BIOS Default is SATA AHCI. Embedded Intel SATA VROC is disabled by default. Embedded Intel SATA VROC can be enabled in BIOS/Platform Configuration (RBSU) for SW RAID features.
- For Linux users, HPE offers a solution that uses in-distro open-source software to create a two-disk RAID 1 boot volume.
- For more information visit: <a href="https://downloads.linux.hpe.com/SDR/project/lsrrb/">https://downloads.linux.hpe.com/SDR/project/lsrrb/</a>
- RAID support 0/1/5/10.
- Intel VROC SATA does not support RAID volume creation with different form factors of drives
- Intel VROC SATA RAID supports Windows Server and Linux but does not support VMware.
- Intel VROC SATA will operate in UEFI mode, Windows OS environment, and Linux OS environment.
- Required to install AMS tools in OS for supporting drives thermal sensor reading for thermal fan control, otherwise may
- experience acoustic noise impact.
- Both Intel® Xeon® E processors and Intel® Pentium® processors support Intel® VROC SATA Raid.
- See HPE Support Center for additional information regarding installation of Intel® VROC (SATA RAID): Enabling Intel
   VROC (SATA RAID) for SATA or SATA on BIOS/Platform configuration (RBSU)
  - O Windows Edition
  - O Linux Edition
- Intel VROC SATA RAID cannot be created in Intelligent Provisioning. It must be installed manually.
- Intel VROC requires the server boot mode to be set to UEFI Mode.
- Obtain the Intel VROC downloads (drivers, GUI) specific for your system OS. For direct download links, see the OS-specific
- VROC guide: <a href="https://www.hpe.com/support/IntelVROC-Gen10Plus-docs">https://www.hpe.com/support/IntelVROC-Gen10Plus-docs</a>
- Intel VROC supports RAID management though the following tools:
  - o non-OS specific: UEFI System Utilities
  - o Windows: Intel VROC GUI, Intel VROC CLI.

#### **Essential RAID Controller**

HPE Smart Array E208i-p SR Gen10 Controller

### **Internal Storage Devices**

- Hard Drives
  - None ship standard
- Solid State Drives

None ship standard

## **Maximum Internal Storage**

Non-hot plug SATA

16TB (4 x 4TB) 3.5" SATA HDD 3.84TB (4x 960GB) 2.5" SATA SSD

**Notes:** The maximum storage indicated is aligned with the current HDD & SSD option list supported. Maximum internal storage supported would change with the server's option support plan.

#### **Interfaces**

| Video                    | 1 Rear VGA port                 |
|--------------------------|---------------------------------|
|                          | 1 Rear DisplayPort 1.1a         |
| USB 2.0 Type-A Ports     | 1 total (1 rear)                |
| USB 3.2 Gen 1 Type-A     | 4 total (1 internal and 3 rear) |
| Ports                    |                                 |
| USB 3.2 Gen 2 Type-A     | 2 total (2 front)               |
| Ports                    |                                 |
| Network RJ-45 (Ethernet) | 4                               |

**Notes:** If you connect two display devices to the VGA port and DisplayPort, the same image is shown on both devices-screen mirroring mode. The embedded video controller in the iLO 5 chipset does not support dual display or screen extension mode.

#### **Server Power Cords**

All pre-configured models ship standard with one or more country-specific 6 ft/1.83m C5 power cords depending on models. If a different power cord is required, please check the **HPE Power Cords and Cables** web page.

### **Power Supply**

• One (1) 180 Watts, non-redundant External Power Adapter

### Form Factor

• Ultra Micro Tower

#### System Fans

One (1) non-redundant system fan shipped standard

## **Industry Standard Compliance**

- ACPI V6.1 Compliant
- PCIe 4.0 Compliant
- PXE Support
- WOL Support
- EMC Class B
- Microsoft® Logo certifications
- VGA Port
- DP 1.1a
- SMBIOS 3.1
- UEFI 2.6
- Redfish API
- IPMI 2.0
- TPM 2.0 Gen10 Plus support
- Advanced Encryption Standard (AES)

- Triple Data Encryption Standard (3DES)SNMP v3
- TLS 1.2
- DMTF Systems Management Architecture for Server Hardware Command Line Protocol (SMASH CLP)
- Active Directory v1.0
- ASHRAE A2
- UEFI (Unified Extensible Firmware Interface Forum)
- USB 2.0 Compliant
- USB 3.2 Compliant
- SATA 6Gb/s

#### Operating Systems and Virtualization Software Support for ProLiant Servers

- Microsoft Windows Server 2019: Essentials, Standard, Datacenter, Hyper-V
- Microsoft Windows Server 2022: Essentials, Standard, Datacenter
- Red Hat Enterprise Linux (RHEL): 8.4 (64 bit, includes KVM)
- VMware vSphere: 7.0 U3
- VMware vSphere: 8.0

Notes: VMware supported only on MicroServer performance SKUs and not on entry SKUs. No Legacy Mode Support on

#### VMWare. <a href="https://kb.vmware.com/s/article/84233">https://kb.vmware.com/s/article/84233</a>

For more information on Hewlett Packard Enterprise Certified and Supported ProLiant Servers for OS and Virtualization Software and latest listing of software drivers available for your server.

https://www.hpe.com/us/en/servers/server-operating-systems.html

## **HPE Server UEFI/Legacy ROM**

Unified Extensible Firmware Interface (UEFI) is an industry standard that provides better manageability and more secured configuration than the legacy ROM while interacting with your server at boot time. HPE ProLiant Gen10 Plus servers have a UEFI Class 2 implementation and support both UEFI Mode (default) and Legacy BIOS Mode.

**Notes:** The UEFI System Utilities function is analogous to the HPE ROM-Based Setup Utility (RBSU) of legacy BIOS. For more information, please visit <a href="http://www.hpe.com/servers/uefi">http://www.hpe.com/servers/uefi</a>.

#### UEFI enables numerous new capabilities specific to HPE ProLiant servers such as

- Secure Boot and Secure Start enable for enhanced security
- Operating system specific functionality
- Support for > 2.2 TB (using GPT) boot drives
- USB 3.0 Stack
- Embedded UEFI Shell
- Mass Configuration Deployment Tool using iLO RESTful API that is Redfish API Conformant
- PXE boot support for IPv6 networks
- Workload Profiles for simple performance optimization

#### **UEFI Boot Mode only**

- TPM 2.0 Support
- iSCSI Software Initiator Support.
- HTTP/HTTPs Boot support as a PXE alternative.
- Boot support for option cards that only support a UEFI option ROM

#### **Notes:**

- For UEFI Boot Mode, boot environment and OS image installations should be configured properly to support UEFI.
- Intel VROC SATA for HPE ProLiant Gen10 Plus v2 will operate in UEFI mode only.
- Legacy FIO Setting (758959-B22) can be selected to configure the system in Legacy mode in the factory for your HPE ProLiant Gen10 Plus Server.

## **Embedded Management**

#### **HPE Integrated Lights-Out (HPE iLO)**

Monitor your servers for ongoing management, service alerting, reporting and remote management with HPE iLO. Learn more at <a href="http://www.hpe.com/info/ilo">http://www.hpe.com/info/ilo</a>.

#### Notes:

- To activate iLO remote management, the MicroServer Gen10 Plus iLO Enablement Kit (P13788-B21) needs to be installed.
- Without the MicroServer Gen10 Plus iLO Enablement Kit (P13788-B21), the Embedded Management, Server Utilities and iLO 5 Standard features will only be available for on-premise usage.

#### **UEFI**

Configure and boot your servers securely with industry standard Unified Extensible Firmware Interface (UEFI). Learn more at <a href="http://www.hpe.com/servers/uefi">http://www.hpe.com/servers/uefi</a>.

## Intelligent Provisioning

Hassle free server and OS provisioning for 1 or few servers with Intelligent Provisioning. Learn more at <a href="http://www.hpe.com/servers/intelligentprovisioning">http://www.hpe.com/servers/intelligentprovisioning</a>.

#### **iLO RESTful API**

iLO RESTful API is Redfish API conformance and offers simplified server management automation such as configuration and maintenance tasks based on modern industry standards. Learn more at http://www.hpe.com/info/restfulapi.

#### **Server Utilities**

#### **Active Health System**

The HPE Active Health System (AHS) is an essential component of the iLO management portfolio that provides continuous, proactive health monitoring of HPE servers. Learn more at <a href="http://www.hpe.com/servers/ahs">http://www.hpe.com/servers/ahs</a>.

#### **Active Health System Viewer**

Use the Active Health System Viewer, a web-based portal, to easily read AHS logs and speed problem resolution with HPE self-repair recommendations, to learn more visit: <a href="http://www.hpe.com/servers/ahsv">http://www.hpe.com/servers/ahsv</a>.

#### **Smart Update**

Keep your servers up to date with the HPE Smart Update solution by using Smart Update Manager (SUM) to optimize the firmware and driver updates of the Service Pack for ProLiant (SPP). Learn more at <a href="http://www.hpe.com/info/smartupdate">http://www.hpe.com/info/smartupdate</a>.

## **iLO Amplifier Pack**

Designed for large enterprise and service provider environments with hundreds of HPE servers, the iLO Amplifier Pack is a free, downloadable open virtual application (OVA) that delivers the power to discover, inventory and update Gen8, Gen9 and Gen10 HPE servers at unmatched speed and scale. Use with an iLO Advanced License to unlock full capabilities.

Learn more at <a href="http://www.hpe.com/servers/iLOamplifierpack">http://www.hpe.com/servers/iLOamplifierpack</a>.

#### **HPE iLO Mobile Application**

Enables the ability to access, deploy, and manage your server anytime from anywhere from select smartphones and mobile devices.

For additional information please visit: <a href="http://www.hpe.com/info/ilo/mobileapp">http://www.hpe.com/info/ilo/mobileapp</a>.

### **RESTful Interface Tool**

RESTful Interface tool is a scripting tool to provision using RESTful API for iLO 4 to discover and deploy servers at scale. Learn more at <a href="http://www.hpe.com/info/resttool">http://www.hpe.com/info/resttool</a>.

### **Scripting Tools**

Provision one to many servers using your own scripts to discover and deploy with Scripting Tool (STK) for Windows and Linux or Scripting Tools for Windows PowerShell.

Learn more at <a href="http://www.hpe.com/servers/powershell">http://www.hpe.com/servers/powershell</a>.

#### **HPE Systems Insight Manager (HPE SIM)**

HPE SIM allows you to monitor the health of your HPE ProLiant Servers and HPE Integrity Servers, and also provides you with basic support for non-HPE servers. HPE SIM also integrates with Smart Update Manager to provide quick and seamless firmware updates.

### Security

- UEFI Secure Boot and Secure Start support
- Immutable Silicon Root of Trust
- FIPS 140-2 validation
- Common Criteria certification
- Configurable for PCI DSS compliance
- Ability to rollback firmware
- Secure erase of NAND/User data
- TPM (Trusted Platform Module) 2.0 Gen 10 Plus
- Front bezel lock feature, standard
- Padlock slot, standard
- Kensington Lock slot, standard
- Power cord clip, standard

#### Warranty

This product is covered by a global limited warranty and supported by HPE Services Services and a worldwide network of Hewlett Packard Enterprise Authorized Channel Partners resellers. Hardware diagnostic support and repair is available for three years from date of purchase. Support for software and initial setup is available for 90 days from date of purchase. Enhancements to warranty services are available through HPE Services operational services or customized service agreements. Hard drives have either a one year or three year warranty; refer to the specific hard drive QuickSpecs for details.

Server Warranty includes 1-Year Parts, 1-Year Labor, 1-Year Onsite support with next business day response. Warranty repairs may be accomplished through the use of Customer Self Repair (CSR) parts. These parts fall into two categories: 1) Mandatory CSR parts are designed for easy replacement. A travel and labor charge will result when customers decline to replace a Mandatory CSR part; 2) Optional CSR parts are also designed for easy replacement but may involve added complexity.

Customers may choose to have Hewlett Packard Enterprise replace Optional CSR parts at no charge. 3) Non-CSR parts must be serviced by a trained authorized service engineer. Additional information regarding worldwide limited warranty and technical support is available at:

https://www.hpe.com/us/en/search-results.html?page=1&q=servers%20warranty&autocomplete=0

## **Optional Features**

## Server Management

#### MicroServer Gen10 Plus iLO Enablement Kit

MicroServer Gen10 Plus v2 does not support remote management/ out-of-band management by default. The MicroServer Gen10 Plus iLO Enablement Kit (P13788-B21) must be installed to activate remote management. Without the iLO Enablement Kit, the server only supports in-band management features.

The iLO Enablement Kit supports below features:

- 1) It acts as an activation key for remote management to the server
- 2) An iLO dedicated NIC port comes with the kit
- 3) The iLO 5 Essentials features are activated upon installing the enablement kit:
  - Email-Based Alerting
  - Integrated Remote Console (IRC/Virtual KVM Supports text and graphics)
  - Virtual Media via Integrated Remote Console

iLO support will follow the same warranty term as the server itself.

### **iLO Advanced**

HPE iLO Advanced licenses offer smart remote functionality without compromise, for all HPE ProLiant servers. The license includes the full integrated remote console, virtual keyboard, video, and mouse (KVM), multi-user collaboration, console record and replay, and GUI-based and scripted virtual media and virtual folders. You can also activate the enhanced security and power management functionality.

## **HPE GreenLake for Compute Ops Management**

HPE is intelligently transforming compute management with an intuitive cloud operating experience through HPE GreenLake cloud platform to streamline and secure operations from edge-to-cloud. Automated key lifecycle tasks, for onboarding, updating, managing, and monitoring HPE servers, brings agility and greater efficiencies to wherever compute devices reside via a unified single browser-based interface. Manage single locations or multiple, distributed sites. Keep tens to thousands of servers secure with batch policy controls and automated updates.

Compute Ops Management is cloud-native software that is continually updated with new services, features, patches, and fixes. The management application resides in the HPE GreenLake cloud platform (access via <a href="https://console.greenlake.hpe.com">https://console.greenlake.hpe.com</a>) and leverages the HPE GreenLake architecture, security, and unified operations.

For a complete list of software as-a-service subscription SKUs and more information, visit the HPE GreenLake for Compute Ops Management QuickSpecs: https://www.hpe.com/psnow/doc/a50004263enw

For information on supported HPE servers, the complete list can be found here:

https://www.hpe.com/info/com-supported-servers

#### **HPE InfoSight for Servers**

HPE InfoSight for Servers combines the cloud-based machine learning of InfoSight with the health and performance monitoring of Active Health System (AHS) and iLO to optimize performance and predict and prevent problems. The end result is an intelligent environment that modernizes IT operations and enhances the support experience by predicting and preventing the infrastructure issues that lead to application disruptions, wasted IT staff time, and missed business opportunities.

Learn more at <a href="https://www.hpe.com/servers/infosight">https://www.hpe.com/servers/infosight</a>

#### One Config Simple (SCE)

SCE is a guided self-service tool to help sales and non-technical people provide customers with initial configurations in 3 to 5 minutes.

## **Optional Features**

You may then send the configuration on for configuration help or use in your existing ordering processes. If you require "custom" rack configuration or configuration for products not available in SCE, please contact Hewlett Packard Enterprise Customer Business Center or an Authorized Partner for assistance. <a href="http://ocs.ext.hpe.com/">http://ocs.ext.hpe.com/</a>.

## Service and Support

#### **HPE Services**

No matter where you are in your digital transformation journey, you can count on HPE Services to deliver the expertise you need when, where, and how you need it. From planning to deployment, ongoing operations and beyond, our experts can help you realize your digital ambitions.

#### https://www.hpe.com/services

## **Consulting Services**

No matter where you are in your journey to hybrid cloud, experts can help you map out your next steps. From determining what workloads should live where, to handling governance and compliance, to managing costs, our experts can help you optimize your operations.

#### https://www.hpe.com/services/consulting

## **HPE Managed Services**

HPE runs your IT operations, providing services that monitor, operate, and optimize your infrastructure and applications, delivered consistently and globally to give you unified control and let you focus on innovation.

#### **HPE Managed Services | HPE**

## **Operational services**

Optimize your entire IT environment and drive innovation. Manage day-to-day IT operational tasks while freeing up valuable time and resources. Meet service-level targets and business objectives with features designed to drive better business outcomes.

#### https://www.hpe.com/services/operational

## **HPE Complete Care Service**

HPE Complete Care Service is a modular, edge-to-cloud IT environment service designed to help optimize your entire IT environment and achieve agreed upon IT outcomes and business goals through a personalized experience. All delivered by an assigned team of HPE Services experts. HPE Complete Care Service provides:

- A complete coverage approach -- edge to cloud
- An assigned HPE team
- Modular and fully personalized engagement
- Enhanced Incident Management experience with priority access
- Digitally enabled and AI driven customer experience

#### https://www.hpe.com/services/completecare

#### **HPE Tech Care Service**

HPE Tech Care Service is the operational support service experience for HPE products. The service goes beyond traditional support by providing access to product specific experts, an Al driven digital experience, and general technical guidance to not only reduce risk but constantly search for ways to do things better. HPE Tech Care Service delivers a customer-centric, Al driven, and digitally enabled customer experience to move your business forward. HPE Tech Care Service is available in three response levels. Basic, which provides 9x5 business hour availability and a 2-hour response time. Essential which provides a 15-minute response time 24x7 for most enterprise level customers, and Critical which includes a 6-hour repair commitment where available and outage management response for severity 1 incidents.

#### https://www.hpe.com/services/techcare

## Service and Support

## **HPE Lifecycle Services**

HPE Lifecycle Services provide a variety of options to help maintain your HPE systems and solutions at all stages of the product lifecycle. A few popular examples include:

- Lifecycle Install and Startup Services: Various levels for physical installation and power on, remote access setup, installation and startup, and enhanced installation services with the operating system.
- HPE Firmware Update Analysis Service: Recommendations for firmware revision levels for selected HPE products, taking into account the relevant revision dependencies within your IT environment.
- HPE Firmware Update Implementation Service: Implementation of firmware updates for selected HPE server, storage, and solution products, taking into account the relevant revision dependencies within your IT environment.
- Implementation assistance services: Highly trained technical service specialists to assist you with a variety of
  activities, ranging from design, implementation, and platform deployment to consolidation, migration, project
  management, and onsite technical forums.
- HPE Service Credits: Access to prepaid services for flexibility to choose from a variety of specialized service
  activities, including assessments, performance maintenance reviews, firmware management, professional
  services, and operational best practices.

Notes: To review the list of Lifecycle Services available for your product go to:

#### https://www.hpe.com/services/lifecycle

For a list of the most frequently purchased services using service credits, see the HPE Service Credits Menu

## Other Related Services from HPE Services:

#### **HPE Education Services**

Training and certification designed for IT and business professionals across all industries. Broad catalogue of course offerings to expand skills and proficiencies in topics ranging from cloud and cybersecurity to AI and DevOps. Create learning paths to expand proficiency in a specific subject. Schedule training in a way that works best for your business with flexible continuous learning options.

#### https://www.hpe.com/services/training

#### **Defective Media Retention**

An option available with HPE Complete Care Service and HPE Tech Care Service and applies only to Disk or eligible SSD/Flash Drives replaced by HPE due to malfunction.

Consult your HPE Sales Representative or Authorized Channel Partner of choice for any additional questions and services options.

#### Parts and Materials

HPE will provide HPE-supported replacement parts and materials necessary to maintain the covered hardware product in operating condition, including parts and materials for available and recommended engineering improvements.

Parts and components that have reached their maximum supported lifetime and/or the maximum usage limitations as set forth in the manufacturer's operating manual, product quick-specs, or the technical product data sheet will not be provided, repaired, or replaced as part of these services.

### **How to Purchase Services**

Services are sold by Hewlett Packard Enterprise and Hewlett Packard Enterprise Authorized Service Partners:

- Services for customers purchasing from HPE or an enterprise reseller are quoted using HPE order configuration tools.
- Customers purchasing from a commercial reseller can find services at <a href="https://ssc.hpe.com/portal/site/ssc/">https://ssc.hpe.com/portal/site/ssc/</a>

## Service and Support

#### Al Powered and Digitally Enabled Support Experience

Achieve faster time to resolution with access to product-specific resources and expertise through a digital and data driven customer experience

Sign into the HPE Support Center experience, featuring streamlined self-serve case creation and management capabilities with inline knowledge recommendations. You will also find personalized task alerts and powerful troubleshooting support through an intelligent virtual agent with seamless transition when needed to a live support agent.

## https://support.hpe.com/hpesc/public/home/signin

#### **Consume IT On Your Terms**

**HPE GreenLake** edge-to-cloud platform brings the cloud experience directly to your apps and data wherever they are—the edge, colocations, or your data center. It delivers cloud services for on-premises IT infrastructure specifically tailored to your most demanding workloads. With a pay-per-use, scalable, point-and-click self-service experience that is managed for you, HPE GreenLake edge-to-cloud platform accelerates digital transformation in a distributed, edge-to-cloud world.

- Get faster time to market
- Save on TCO, align costs to business
- Scale quickly, meet unpredictable demand
- Simplify IT operations across your data centers and clouds

To learn more about HPE Services, please contact your Hewlett Packard Enterprise sales representative or Hewlett Packard Enterprise Authorized Channel Partner. Contact information for a representative in your area can be found at "Contact HPE"

#### https://www.hpe.com/us/en/contact-hpe.html

For more information

http://www.hpe.com/services

## Pre-Configured models ship with the configurations below.

- Pre-Configured models ship with the configurations below. Options can be selected from the Core or Additional options section of this QuickSpecs.
- Hewlett Packard Enterprise does not allow factory integration of options into pre-configured models. Any additional options purchased will not be shipped inside the server.
- Network Choice models do not include embedded LOM.

| Performance I           | Models  |  |   |  |
|-------------------------|---|--|---|--|
| SKU Number              | P54649-001  | P54654-001   | P60087-001  |  |
|                         | P54649-291  | P54654-421   |   |  |
|                         | P54649-371  |  |   |  |
|                         | P54649-421  |  |   |  |
| Model Name              | HPE ProLiant MicroServer Gen10<br>Plus v2 E-2314 4-core 1P 16GB-U<br>VROC 4LFF-NHP 180W External PS<br>Server                       | HPE ProLiant MicroServer Gen10<br>Plus v2 E-2314 4-core VROC 4LFF-<br>NHP 1TB 180W External PS Server                              | HPE ProLiant MicroServer Gen10<br>Plus v2 E-2314 4-core VROC 4LFF-<br>NHP 1TB 180W External PS Server                               |  |
| Number of<br>Processors | One   |  |   |  |
| Memory                  | 16 GB (1x 16 GB UDIMM DDR4 3200 MT/s)  Notes: Total of 2 DIMM slots.  With E-2314 processor, memory speed supports up to 3200 MT/s. | 16 GB (1x 16 GB UDIMM DDR4 3200 MT/s)  Notes: Total of 2 DIMM slots. With E-2314 processor, memory speed supports up to 3200 MT/s. | 16 GB (1x 16 GB UDIMM DDR4 3200 MT/s)  Notes: Total of 2 DIMM slots.  With E-2314 processor, memory speed supports up to 3200 MT/s. |  |
| Network<br>Controller   | Embedded 1Gb 4-Port Intel   |  |   |  |
| Storage<br>Controller   | Embedded Intel VROC SATA SW RAID  |  |   |  |
| Included<br>Hard Drives | None included, four LFF non-hot plug drives supported   | 1x 1TB SATA SSD  | 1x 1TB SATA SSD   |  |
| Internal<br>Storage     | 4 LFF NHP SATA HDD cage   |  |   |  |
| Optical Drive<br>Bay    | N/A   |  |   |  |
| Optical Drive           | NA  | NA   | N/A   |  |
| Expansion<br>Slots      | 1x standard (Low Profile) PCIe 4.0  |  |   |  |
| Power<br>Supply         | 1x 180W External Power Adapter  |  |   |  |
| Fans                    | 1x non-redundant system fan ships standard  |  |   |  |
| Security                | TPM (Trusted Platform Module)   |  |   |  |
| Form Factor             | Ultra Micro Tower   |  |   |  |
|                         |   |  |   |  |
| Warranty                | Server warrarry includes 1-Year Parts   | Server warranty includes 1-Year Parts, 1-Year Labor, 1-Year Onsite support with next business day response.                        |   |  |



| Performance I           | Models   |  |  |
|-------------------------|--|--|--|
| SKU Number              | P69101-005   | P69103-005   |  |
| Model Name              | HPE ProLiant MicroServer Gen10 Plus v2 E-2314 4-<br>core 1P 16GB-U VROC 4LFF-NHP 180W External PS<br>Server              | HPE ProLiant MicroServer Gen10 Plus v2 E-2314 4-<br>core VROC 4LFF-NHP 1TB 180W External PS Server |  |
| Number of<br>Processors | One  |  |  |
| Memory                  | 16 GB (1x 16 GB UDIMM DDR4 3200 MT/s)  Notes: Total of 2 DIMM slots.  With E-2314 processor, memory speed supports up to | 3200 MT/s.   |  |
| Network<br>Controller   | Embedded 1Gb 4-Port Intel i350-AM4 Controller  |  |  |
| Storage<br>Controller   | Embedded Intel VROC SATA SW RAID   |  |  |
| Included<br>Hard Drives | None included, four LFF non-hot plug drives supported  | 1x 1TB SATA SSD  |  |
| Internal<br>Storage     | 4 LFF NHP SATA HDD cage  |  |  |
| Optical Drive<br>Bay    | N/A  |  |  |
| Optical Drive           | N/A  |  |  |
| Expansion<br>Slots      | 1x standard (Low Profile) PCIe 4.0   |  |  |
| Power<br>Supply         | 1x 180W External Power Adapter   |  |  |
| Fans                    | 1x non-redundant system fan ships standard   |  |  |
| Security                | TPM (Trusted Platform Module)  |  |  |
| Form Factor             | Ultra Micro Tower  |  |  |
| Warranty                | Server warranty includes 1-Year Parts, 1-Year Labor, 1-Y   | ear Onsite support with next business day response.  |  |

| <b>Entry Models</b>     |  |   |  |  |
|-------------------------|--|---|--|--|
| SKU Number              | P54644-001   | P69102-005  |  |  |
|                         | P54644-291   |   |  |  |
|                         | P54644-371   |   |  |  |
|                         | P54644-421   |   |  |  |
|                         | P54644-AA1   |   |  |  |
| Model Name              | HPE ProLiant MicroServer Gen10 Plus v2 G6405 2-core  | e 1P 16GB-U VROC 4LFF-NHP 180W External PS Server   |  |  |
| Number of<br>Processors | One  |   |  |  |
| Memory                  | 16 GB (1x 16 GB UDIMM DDR4 3200 MT/s)  Notes: Total of 2 DIMM slots.  With G6405 processor, memory speed supports up to 2666 MT/s. |   |  |  |
| Network<br>Controller   | Embedded 1Gb 4-Port Intel  | Embedded 1Gb 4-Port Intel i350-AM4 Controller       |  |  |
| Storage<br>Controller   | Embedded Intel VROC SATA SW RAID   |   |  |  |
| Included<br>Hard Drives | None included, four LFF non-hot plug drives supported  |   |  |  |
| Internal<br>Storage     | 4 LFF NHP SATA HDD cage  |   |  |  |
| Optical Drive<br>Bay    | N/A  |   |  |  |
| Optical Drive           | NA   | N/A   |  |  |
| Expansion<br>Slots      | 1x standard (Low Profile) PCIe 4.0   |   |  |  |
| Power<br>Supply         | 1x 180W External Power Adapter   |   |  |  |
| Fans                    | 1x non-redundant system fan ships standard   |   |  |  |
| Security                | TPM (Trusted Platform Module) (-001 & -291 & -371 & -421)  | TPM (Trusted Platform Module)                       |  |  |
|                         | TPM disabled for shipments to China (-AA1)   |   |  |  |
| Form Factor             | Ultra Micro Tower  |   |  |  |
| Warranty                | Server warranty includes 1-Year Parts, 1-Year Labor, 1-Y   | ear Onsite support with next business day response. |  |  |

## **Country Code Key**

- -001 = North America
- -005 = HPE Smart Choice for US and Canada
- -291 = Japan
- -371 = Asia Pacific
- -421 = Europe, the Middle East and Africa
- -AA1 = China

## **HPE Smart Choice purchase program**

- HPE Smart Choice purchase program is designed to make it easier to do business with HPE by offering fully configured solutions.
- Order popular configs in a single SKU.
- Get immediate purchase price in minutes.
- Get fast, predictable shipping.

#### **HPE Unique Options**

HPE MicroServer Gen10 Plus iLO Enablement Kit

P13788-B21

**Notes:** This kit plugs to the iLO Enablement Kit slot on the riser board. This kit provides several functionalities:

- 1) It acts as an activation key for remote management to the server
- 2) An iLO dedicated NIC port comes with the kit
- 3) The iLO 5 Essentials features are activated upon installing the enablement kit:
  - o Email-Based Alerting
  - o Integrated Remote Console (IRC/Virtual KVM Supports text and graphics)
  - o Virtual Media via Integrated Remote Console
  - o When the iLO Enablement Kit is integrated, NIC port 1 can be configured as an iLO shared NIC port.

HPE MicroServer Gen10 SFF NHP SATA Converter Kit

870213-B21

Notes: This kit works to accommodate your SFF NHP SSD into the LFF NHP drive cage.

## **HPE Memory**

#### **Unbuffered with ECC DIMMs (UDIMMs)**

HPE 16GB (1x16GB) Single Rank x8 DDR4-3200 CAS-22-22 Unbuffered Standard Memory Kit

P43019-B21

HPE 32GB (1x32GB) Dual Rank x8 DDR4-3200 CAS-22-22 Unbuffered Standard Memory Kit

P43022-B21

**Notes:** Running at 2666 MT/s with Intel Pentium® G families due to processor limitation. Mixing memory DIMMs of different capacities in the server is not recommended.

#### **HPE Hard Disk Drives**

#### Business Critical (Entry) 6G SATA - LFF NHP/Raw Drives

HPE 1TB SATA 6G Business Critical 7.2K LFF RW 1-year Warranty Multi Vendor HDD

801882-B21

HPE 4TB SATA 6G Business Critical 7.2K LFF RW 1-year Warranty Multi Vendor HDD

801888-B21

Notes: Please see the <u>HPE Hard Drives QuickSpecs</u> for Technical Specifications and additional information.

#### **HPE Solid State Drives**

HPE 240GB SATA 6G Read Intensive SFF RW Multi Vendor SSD

P47809-B21

HPE 480GB SATA 6G Read Intensive SFF BC Multi Vendor SSD  $\,$ 

P40497-B21

HPE 960GB SATA 6G Read Intensive SFF BC Multi Vendor SSD

P40498-B21

**Notes:** To accommodate an SSD, HPE MicroServer Gen10 SFF NHP SATA Converter Kit (870213-B21) must be used. If the new SFF drive has its own carrier, remove the carrier before installing it in the converter kit.

## **HPE Networking**

10 Gigabit Ethernet Adapter

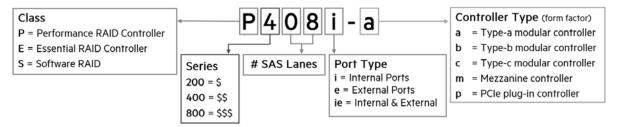
| Broadcom BCM57416 Ethernet 10Gb 2-port BASE-T Adapter for HPE | P26253-B21 |
|---|------------|
| Broadcom BCM57412 Ethernet 10Gb 2-port SFP+ Adapter for HPE   | P26259-B21 |
| Intel X710-DA2 Ethernet 10Gb 2-port SFP+ Adapter for HPE      | P28787-B21 |
| 1 Gigabit Ethernet Adapter                                    |            |
| Intel I350-T4 Ethernet 1Gb 4-port BASE-T Adapter for HPE      | P21106-B21 |

**Notes:** If Customer uses the OS RHEL 8.4 on Broadcom adapters (P28787-B21 or P26259-B21) they will need to download the driver from the following links.

- https://support.hpe.com/connect/s/softwaredetails?language=en\_US&softwareId=MTX\_91bef687f7694f3aa 51a5e6277
- https://support.hpe.com/connect/s/softwaredetails?language=en\_US&softwareId=MTX\_579d5cde4cef4d10 8f24a326ff

## **HPE Smart Array Controllers**

The Gen10 controller naming framework has been updated to simplify identification as depicted below. For a more detailed breakout of the available Gen10 Smart Array controllers visit the **HPE Smart Array Gen10 Controllers Data Sheet**.



#### **Essential RAID Controllers**

HPE Smart Array E208i-p SR Gen10 (8 Internal Lanes/No Cache) 12G SAS PCIe Plug-in Controller

804394-B21

### **Embedded Management**

#### **HPE iLO Advanced**

| HPE iLO Advanced 1-server License with 1yr Support on iLO Licensed Features          | 512485-B21 |
|--|------------|
| HPE iLO Advanced Flexible Quantity License with 1yr Support on iLO Licensed Features | 512486-B21 |
| HPE iLO Advanced AKA Tracking License with 1yr Support on iLO Licensed Features      | 512487-B21 |
| HPE iLO Advanced Electronic License with 1yr Support on iLO Licensed Features        | E6U59ABE   |
| HPE iLO Advanced Electronic License with 3yr Support on iLO Licensed Features        | E6U64ABE   |
| HPE iLO Advanced 1-server License with 3yr Support on iLO Licensed Features          | BD505A     |
| HPE iLO Advanced Flexible Quantity License with 3yr Support on iLO Licensed Features | BD506A     |
| HPE iLO Advanced AKA Tracking License with 3yr Support on iLO Licensed Features      | BD507A     |

## Software as a Service Management

#### **HPE GreenLake for Compute Ops Management**

HPE GreenLake for Compute Ops Management Enhanced 3-year Upfront ProLiant SaaS R7A11AAE

**Additional Options** 

HPE GreenLake for Compute Ops Management Enhanced 1-year Upfront ProLiant SaaS R7A10AAE

HPE GreenLake for Compute Ops Management Enhanced 5-year Upfront ProLiant SaaS R7A12AAE

**Notes:** For customers purchasing HPE GreenLake for Compute Ops Management, without a hardware purchase or a BTO purchase, use this base SKU within ASQ order:

HPE GreenLake for Compute Ops Management Base SaaS

R6Z73AAE

## **HPE Security**

HPE ProLiant MicroServer Gen10 Plus v2 Server ships with embedded Trusted Platform Module (TPM) 2.0 enabled by default.

For servers shipping to China, the TPM is disabled.

#### **HPE Disk Backup**

For the complete range of RDX drives and media see:

#### https://www.hpe.com/us/en/product-catalog/storage/disk-based-backup-systems.html.

For hardware and software compatibility of HPE disk backup products see: http://www.hpe.com/storage/spock.

Please see the **HPE RDX Removable Disk Backup System QuickSpecs** for additional part numbers, technical specifications, and additional information.

| HPE RDX 500GB Removable Disk Cartridge | Q2042A |
|--|--------|
| HPE RDX 1TB Removable Disk Cartridge   | Q2044A |
| HPE RDX 2TB Removable Disk Cartridge   | Q2046A |
| HPE RDX 4TB Removable Disk Cartridge   | Q2048A |
| HPE RDX External Docking Station       | C8S07B |

#### **HPE USB Options**

#### HPE Enterprise Mainstream Flash Media Kits for Memory Cards

HPE 32GB microSD RAID 1 USB Boot Drive

P21868-B21

**Notes:** In vSphere 7.0, VMware made changes that impact the use of an SD Card/USB media as a standalone boot device and will be removing support for them after version 7.x.

SD Card/USB media can still be used as a standalone boot option through all 7.x releases via published Customer Advisory

<u>Usage of SD Card/USB Devices As Standalone Boot Devices Has Changed Due to System Storage Changes For VMware ESXi 7.0 (Or Later).</u>

For any major release beyond VMware ESXi 7.x, VMware will require M.2 or another local persistent device as the standalone boot option.

#### **HPE Optical Drives**

HPE Mobile USB DVD-RW Optical Drive

701498-B21

## **HPE USB Keyboard and Mouse**

| HPE USB US Keyboard/Mouse Kit      | 631341-B21 |
|------------------------------------|------------|
| HPE USB JP Keyboard/Mouse Kit      | 631360-B21 |
| HPE USB AP/INTL Keyboard/Mouse Kit | 672097-373 |
| HPE USB INTL Keyboard/Mouse Kit    | 672097-B33 |
| HPE USB UK Keyboard/Mouse Kit      | 631344-B21 |
| HPE USB FR Keyboard/Mouse Kit      | 631346-B21 |
| HPE USB ES Keyboard/Mouse Kit      | 631348-B21 |
| HPE USB DE Keyboard/Mouse Kit      | 631358-B21 |
| HPE USB IT Keyboard/Mouse Kit      | 631362-B21 |
| HPE USB CN Keyboard/Mouse Kit      | 631364-B21 |
| HPE USB AE Keyboard/Mouse Kit      | 638212-B21 |
| HPE USB RU Keyboard/Mouse Kit      | 638214-B21 |
| HPE USB SE Keyboard/Mouse Kit      | 672097-103 |
| HPE USB CH Keyboard/Mouse Kit      | 672097-113 |
| HPE USB PT Keyboard/Mouse Kit      | 672097-133 |
| HPE USB TR Keyboard/Mouse Kit      | 672097-143 |
| HPE USB CZ Keyboard/Mouse Kit      | 672097-223 |
| HPE USB FI Keyboard/Mouse Kit      | 672097-353 |
| HPE USB IN Keyboard/Mouse Kit      | 672097-D63 |
| HPE USB KR Keyboard/Mouse Kit      | 672097-KD3 |
|                                    |            |

## **HPE Support Services**

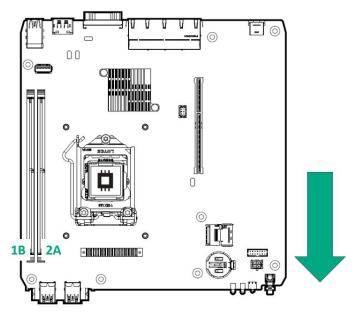
## **HPE Services HPE Tech Care Service**

| HPE 3 Year Tech Care Basic Microserver Gen10 Plus Service           | H39M3E |
|---|--------|
| HPE 3 Year Tech Care Basic wCDMR Microserver Gen10 Plus Service     | H40E7E |
| HPE 3 Year Tech Care Basic wDMR Microserver Gen10 Plus Service      | H40D7E |
| HPE 3 Year Tech Care Essential Microserver Gen10 Plus Service       | H40F7E |
| HPE 3 Year Tech Care Essential wCDMR Microserver Gen10 Plus Service | H41Q7E |
| HPE 3 Year Tech Care Essential wDMR Microserver Gen10 Plus Service  | H40Y2E |
| HPE 5 Year Tech Care Basic Microserver Gen10 Plus Service           | H39P2E |
| HPE 5 Year Tech Care Basic wCDMR Microserver Gen10 Plus Service     | H75J0E |
| HPE 5 Year Tech Care Basic wDMR Microserver Gen10 Plus Service      | H38W6E |
| HPE 5 Year Tech Care Essential Microserver Gen10 Plus Service       | H40H6E |
| HPE 5 Year Tech Care Essential wCDMR Microserver Gen10 Plus Service | H38K3E |
| HPE 5 Year Tech Care Essential wDMR Microserver Gen10 Plus Service  | H41A1E |
|   |        |

## Memory

#### HPE ProLiant MicroServer Generation 10 Plus v2

64GB of maximum memory is available with the installation of 2 x 32 GB UDIMM Memory kits. <Below image is Pinot SB, not Moscato. Moscato system battery is below the SATA port.>



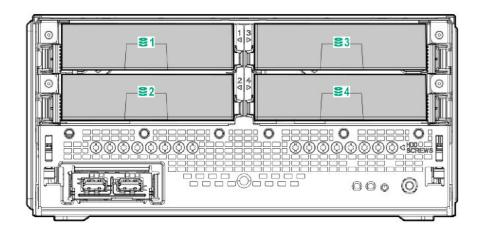
**Maximum Memory** 

| Memory Population |       |         |         |  |  |
|-------------------|-------|---------|---------|--|--|
| Memory            |       | Slot 2A | Slot 1B |  |  |
| Standard          | 16 GB | 16 GB   | Empty   |  |  |
| Optional          | 32 GB | 16 GB   | 16 GB   |  |  |
| Maximum           | 64 GB | 32 GB   | 32 GB   |  |  |

#### **General Memory Population Rules and Guidelines:**

- The HPE ProLiant MicroServer Gen10 Plus v2 Server has two memory slots.
- Only ECC UDIMMs are supported on MicroServer Gen10 Plus v2. No support for non-ECC UDIMMs.
- Memory speed support depends on the type of processor installed. For more information, see the technical specification of the installed processor.
- The server supports up to 3200 MT/s ECC UDIMMs (Unbuffered DIMMS).
- The server supports up to 64 GB (2 x 32 GB) UDIMMs.
- The server does not support Non-ECC UDIMMs, RDIMMs, and LRDIMMs
- Populate the DIMM on slots in this sequence: 2-A, 1-B
- Mixing memory DIMMs of different capacities in the server is not recommended.
- Always use HPE qualified DIMMs.

## Storage



1-4 Four (4) non-hot plug drive bays

| Drive Support |                    |                           |                       |  |
|---------------|--------------------|---------------------------|-----------------------|--|
| Drive         | Quantity Supported | <b>Position Supported</b> | Controller            |  |
| NHP SATA SSD  | 4                  | 1-4                       | VROC SR or E208i-p SR |  |
| NHP SATA HDD  | 4                  | 1-4                       | VROC SR or E208i-p SR |  |

## **Technical Specifications**

### System Unit

#### **Dimensions**

• **(H x W x D)** (with feet) 4.68 x 9.65 x 9.65 in (11.89 x 24.5 x 24.5 cm)

#### Weight (approximate)

- **Maximum** (Four drives, two DIMMs, expansion board + iLO Enablement Kit) 15.87 lb (7.2 kg)
- **Minimum** (One DIMM installed, no drive, expansion board, iLO Enablement Kit) 9.33 lb (4.23 kg)

#### **Input Requirements** (per power supply)

Rated Line Voltage
 100 V AC to 240 VAC

• Rated Input Current 2.5 A (at 90 VAC)

• Rated Input Frequency

50 to 60 Hz

Rated Input Power

180W Power Supply

## **Power Specifications**

To review typical system power ratings, use the Power Advisor which is available via the online tool located at URL:

#### https://www.hpe.com/us/en/integrated-systems/rack-power-cooling.html

### Power Supply Output (per power supply)

Rated Steady-State Power

180 W Power Supply 180 W (at 100 VAC) 180 W (at 200 VAC)

• Maximum Peak Power

180 W Power Supply 180 W (at 100 VAC) 180 W (at 200 VAC)

#### **Relative Humidity** (non-condensing)

Operating

8% to 90% < In the UG, this is 8% to 90%. Please confirm with EPM.> - Relative humidity (Rh), 28°C maximum wet bulb temperature, non-condensing.

Non-operating

5 to 95% relative humidity (Rh), 38.7°C (101.7°F) maximum wet bulb temperature, non-condensing.

#### Altitude

Operating

3050 m (10,000 ft). This value may be limited by the type and number of options installed. Maxium allowable altitude change rate is 457 m/min (1500 ft/min).

Non-operating

9144 m (30,000 ft). Maximum allowable altitude change rate is 457 m/min (1500 ft/min).

## **Technical Specifications**

## System Inlet Temperature

#### • Standard Operating Support

10° to 35°C (50° to 95°F) at sea level with an altitude derating of 1.0°C per every 305 m (1.8°F per every 1000 ft) above sea level to a maximum of 3050 m (10,000 ft), no direct sustained sunlight. Maximum rate of change is 20°C/hr (36°F/hr). The upper limit and rate of change may be limited by the type and number of options installed.

System performance during standard operating support may be reduced if operating above 30°C (86°F).

#### • Extended Ambient Operating Support

For approved hardware configurations, the supported system inlet range is to be:  $5^{\circ}$  to  $10^{\circ}$ C ( $41^{\circ}$  to  $50^{\circ}$ F) and  $35^{\circ}$  to  $40^{\circ}$ C ( $95^{\circ}$  to  $104^{\circ}$ F) at sea level with an altitude derating of  $1.0^{\circ}$ C per every 175 m ( $1.8^{\circ}$ F per every 574 ft) above 900 m (2953 ft) to a maximum of 3050 m (10,000 ft). The approved hardware configurations for this system are listed at the URL:http://www.hpe.com/servers/ashrae

For approved hardware configurations, the supported system inlet range is to be: 40° to 45°C (104° to 113°F) at sea level with an altitude derating of 1.0°C per every 125 m (1.8°F per every 410 ft) above 900 m (2953 ft) to a maximum of 3050 m (10,000 ft). The approved hardware configurations for this system are listed at the

#### URL: <a href="http://www.hpe.com/servers/ashrae">http://www.hpe.com/servers/ashrae</a>

System performance may be reduced if operating in the ambient operating range.

## Non-operating

 $-30^{\circ}$ C to  $60^{\circ}$ C ( $-22^{\circ}$ F to  $140^{\circ}$ F) Maximum rate of change is  $20^{\circ}$ C/hr ( $36^{\circ}$ F/hr).

#### **Acoustic Noise**

Listed are the declared A-Weighted sound power levels (LWAd) and declared average bystander position A-Weighted sound pressure levels (LpAm) when the product is operating in a 23°C ambient environment. Noise emissions were measured in accordance with ISO 7779 (ECMA 74) and declared in accordance with ISO 9296 (ECMA 109). The listed sound levels apply to standard shipping configurations. Additional options may result in increased sound levels. Please have your HPE representative provide information from the HPE EMESC website for further technical details regarding the configurations listed below.

| Idle      |  |  |  |  |
|-----------|--|--|--|--|
| LWAd      | <ul><li>3.5 Bels (Entry)</li><li>3.5 Bels (Performance 1)</li><li>3.7 Bels (Performance 2)</li></ul> |  |  |  |
| LpAm      | 24 dBA (Entry) 24 dBA (Performance 1) 24 dBA (Performance 2)   |  |  |  |
| Operating |  |  |  |  |
| LWAd      | 3.5 Bels (Entry) 3.5 Bels (Performance 1) 3.7 Bels (Performance 2)                                   |  |  |  |
| LpAm      | 24 dBA (Entry) 24 dBA (Performance 1) 24 dBA (Performance 2)   |  |  |  |

#### **Notes:**

- The listed sound levels apply to listed configurations. Additional options may result in increased sound levels. Please have
  your HPE Rep. refer to EMESC website for further technical details regarding the configurations listed above.
- Acoustics levels presented here accounts for test configuration only and acoustics level will vary depending on system configuration
- Values are subject to change without notification and are for reference only.

## **Technical Specifications**

#### **Emissions Classification (EMC)**

• FCC Rating Class B

Normative Standards

CISPR32, EN55032, EN55024 FCC CFR 47, Pt15; ICES-003; CNS13438; GB9254 K32; K24; EN61000-3-2; EN61000-3-3;

**Notes:** Product conformance to cited product specifications is based on sample (type) testing, evaluation, or assessment. This product or family of products is eligible to bear the appropriate compliance logos and statements.

## Environment-friendly Products and Approach End-of-life Management and Recycling

Hewlett Packard Enterprise offers **end-of-life product return, trade-in, and recycling programs**, in many geographic areas, for our products. Products returned to Hewlett Packard Enterprise will be recycled, recovered or disposed of in a responsible manner.

The EU WEEE directive (2012/19/EU) requires manufacturers to provide treatment information for each product type for use by treatment facilities. This information (product disassembly instructions) is posted on the Hewlett Packard Enterprise web site. These instructions may be used by recyclers and other WEEE treatment facilities as well as Hewlett Packard Enterprise OEM customers who integrate and re-sell Hewlett Packard Enterprise equipment.

## **Summary of Changes**

| Date         | <b>Version History</b> | Action  | Description of Change  |  |
|--------------|------------------------|---------|--|--|
| 18-Dec-2023  | Version 8              | Changed | HPE Smart Choice SKU SKUs added.   |  |
| 20-Nov-2023  | Version 7              | Changed | HPE Services Rebranding  |  |
| 01-May-2023  | Version 6              | Changed | Optional Features and Additional Options sections were updated.                    |  |
| 06-Mar-2023  | Version 5              | Changed | Standard Features and Pre-Configured sections were updated.                        |  |
| 05-Dec-2022  | Version 4              | Changed | Pre-Configured section was updated.  |  |
| 07-Nov-2022  | Version 3              | Changed | Standard Features, Optional Features and Additional Options sections were updated. |  |
| 17-Oct-2022  | Version 2              | Changed | Standard Features section was updated.   |  |
| 19-Sept-2022 | Version 1              | New     | New QuickSpecs.  |  |

## Copyright

Make the right purchase decision. Contact our presales specialists.



Get updates



© Copyright 2023 Hewlett Packard Enterprise Development LP. The information contained herein is subject to change without notice. The only warranties for Hewlett Packard Enterprise products and services are set forth in the express warranty statements accompanying such products and services. Nothing herein should be construed as constituting an additional warranty. Hewlett Packard Enterprise shall not be liable for technical or editorial errors or omissions contained herein.

Intel® and Xeon® are registered trademarks of Intel Corporation in the U.S. and other countries. Microsoft®, Windows®, and Windows Server® are U.S. registered trademarks of the Microsoft group of companies.

For hard drives, 1GB = 1 billion bytes. Actual formatted capacity is less.

a50004293enw - 16897 - Worldwide - V8 - 18-December-2023